COVID-19 Fortnightly Surveillance Report

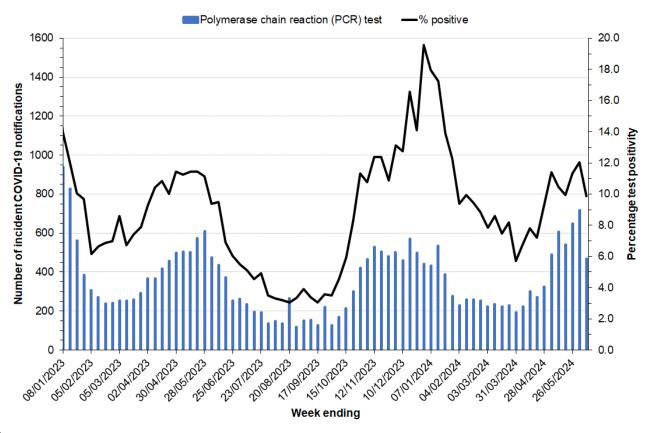
Summary for the fortnight 27 May to 09 June 2024 (inclusive)

- All COVID-19 activity indicators increased or remained stable this fortnight.
- COVID-19 notifications remained stable with 1,185 notifications this fortnight from 1,191 last fortnight.
- Currently hospitalised cases increased by 15% to an average of 212 per day this fortnight from an average of 184 per day last fortnight.
- Cases currently in intensive care units increased to an average of 6 per day this fortnight from 5 per day last fortnight.
- Reported COVID-19-related deaths* decreased to 9 deaths this fortnight from 13 last fortnight.
- The SARS-CoV-2 concentration in wastewater from the Perth metropolitan area remained elevated this fortnight.
- Genomic sequencing indicated Omicron sub-variant JN.1.X remains dominant in clinical samples, but KP.X sub-variant has been increasing. SARS-CoV-2 fragments in wastewater indicated Omicron sub-variant KP.X is now the dominant sub-variant detected at approximately 58%.

Note

COVID-19 notifications

Figure 1. COVID-19 notifications* and test positivity by week, Western Australia, 08 January 2023 to 09 June 2024.



Notes

Data sourced from Public Health Operations COVID-19 Unified System (PHOCUS) dataset and Western Australian public and private pathology laboratories.

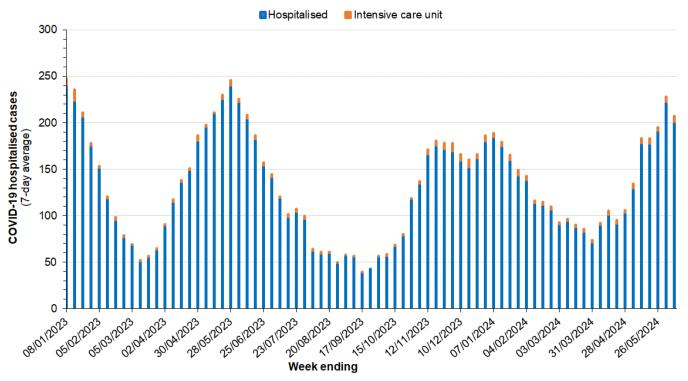
^{*} Reported deaths may include historical deaths that occurred prior to the current reporting period.

^{*}Only confirmed COVID-19 notifications diagnosed by polymerase chain reaction (PCR) are included in this chart; notifications detected by rapid antigen test (RAT) have been excluded.

^{&#}x27;Week' refers to data reported over the 7 days from Monday to Sunday.

COVID-19-related hospitalisations and intensive care unit (ICU) admissions

Figure 2. 7-day average of COVID-19 cases currently in hospital or in ICU, Western Australia, 08 January 2023 to 09 June 2024.



Notes

Data sourced from PHOCUS and live hospital admission datasets.

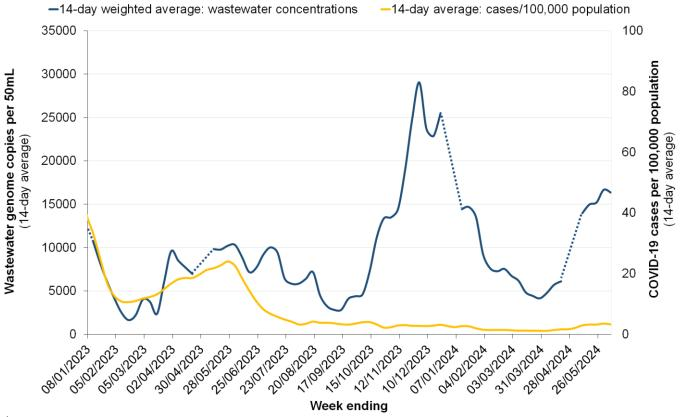
Week refers to data reported over the 7 days Monday to Sunday.

'Hospitalised' relates to active and cleared (>5 days after the first positive COVID-19 PCR test) COVID-19 cases that are current hospital inpatients. The reason for hospital or ICU admission may be unrelated to COVID-19 in some cases.

'Intensive care unit' (ICU) is a subset of currently hospitalised cases and relates to active/cleared COVID-19 cases that are currently in an ICU.

Wastewater surveillance

Figure 3: SARS-CoV-2 concentration in wastewater and COVID-19 notification rate, Perth metropolitan area, Western Australia, 08 January 2023 to 07 June 2024.



Notes

Data sourced from PHOCUS dataset and PathWest Laboratory Medicine.

Wastewater is sourced from three wastewater treatment plants in the Perth metropolitan area (Subiaco, Woodman Point and Beenyup). COVID-19 notification rates in the metropolitan catchment areas and wastewater genome concentrations are presented as a 14-day average. Wastewater genome concentrations across the three sampling sites were weighted by the respective population size. The weighting for each catchment area was calculated by dividing the respective population size by the total population size across all three catchment areas. Dotted lines in wastewater concentration represents missing results that could not be determined due to no sample collection or sample analysis failure.

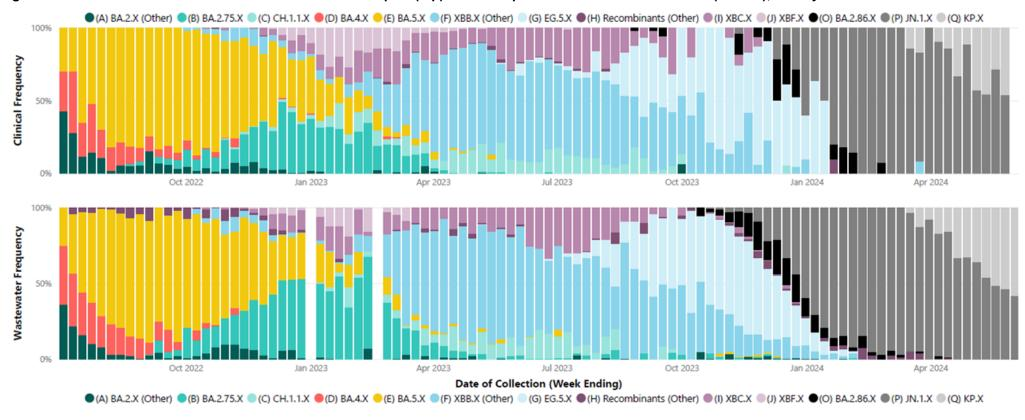
Case rates should be interpreted with caution given that they represent cases reported to the department. Cases reported up to 9 October 2023 were predominantly diagnosed with rapid antigen tests (RATs) which rely on self-report and registration. From 9 October 2023 onwards, cases are diagnosed by PCR test only due to the closure of the RAT registration system.

Week ending for SARS-CoV-2 genome copies refers to wastewater sample collection date and for COVID-19 notifications refers to clinical specimen collection date (PCR only).

Link to wastewater surveillance online dashboard: COVID-19 wastewater surveillance (health.wa.gov.au)

COVID-19 Genomics

Figure 4. Distribution of SARS-CoV-2 variants in clinical samples (top) and metropolitan wastewater catchments (bottom), 03 July 2022 to 02 June 2024.



Notes

Data sourced from PHOCUS dataset and PathWest Laboratory Medicine.

Week ending for wastewater sequences refers to sample collection date and for clinical sequences refers to specimen collection date (PCR only).

The X following the variant name indicates the inclusion of all descendent sub-variants.

A re-analysis of samples in May 2024 indicated the presence of KP.X sub-variants from mid-March 2024. Previous reports included KP.X in the JN.1.X grouping, this will now be shown separately from 02/06/2024. FLiRT sub-variants are included within both JN.1.X and KP.X groupings.

The availability of sequence results for clinical samples are likely to be updated retrospectively because samples are shared across different whole genome sequencing runs which take place on different days each week.

The distribution of variants in wastewater is largely representative of the distribution of variants in clinical cases, although for most recent weeks is slightly skewed due to the small number and lag in sequencing of clinical cases. Therefore, the most recent week of clinical sequencing has been removed to minimise the possibility of misinterpretation and the distribution in wastewater samples provides a more representative indication of the community distribution of SARS-CoV-2 variants for this period.

This document can be made available in alternative formats on request for a person with disability. © Department of Health 2024
Copyright to this material is vested in the State of Western Australia unless otherwise indicated. Apart from any fair dealing for the purposes of private study, research, criticism or review, as permitted under the provisions of the <i>Copyright Act 1968</i> , no part may be reproduced or re-used for any purposes whatsoever without written permission of the State of Western Australia.
health.wa.gov.au